Committee Members

William V. Gruber Circuit Court Judge

Dwayne Morris
County Board Supervisor

Monica Hall
District Attorney

Travis Maze Sheriff

Cindy Hamre Incha Clerk of Circuit Court

Emily McFarland
Mayor-City of Watertown

Cassi Nelson
Public Defender's Office

Sarah Rogge
Department of Corrections

Michael Luckey
County Administrator

Brent Ruehlow
Human Services Director

Danielle Thompson Corporation Counsel

Pamela Waters
Literacy Council Director

Alan Richter
Chiefs & Sheriff's Assn. Rep.

Barbara LeDuc President/CEO -Opportunities,

Elizabeth McGeary Health Dept. Director

Thomas Antholine Child Support Agency Rep.

Jennifer Niesen
Director of Special Education
and Pupil Services J.S.D.

AGENDA

JEFFERSON COUNTY COMMUNITY JUSTICE COLLABORATING COUNCIL (CJCC)

Via ZOOM Meeting ID: 833 2380 9494 Wednesday, April 9th, 2025, at 12:00 noon

- 1. Call to order.
- 2. Roll call.
- 3. Certification of compliance with the open meetings law.
- 4. Review and approve minutes from the January, 22^{nd meeting}
- Public comment.
- (Members of the public who wish to address the committee on specific agenda items must register their request at this time.)
- 7. Update on Jefferson County Alcohol Treatment Court (JCATC) & Jefferson County Drug Treatment Court (JCDTC) outcomes. (Clark)
 - a. Treatment Court Team meeting held o04/04/2025
 - b. Updates with strategic plans to increase participation
- 8. SCRAM / Risk Assessment policy implementation status. (ORAS- PT) *The above items may be considered under item 9.
- 9. SCRAM and Remote Breath update Pretrial Bond Supervision. (Sweeney)
- 10. Executive and Strategic Planning Subcommittee (January 14, Feb 11 and March 11). (Clark)
 - a. Efforts to finalize ATC/DTC eligibility criteria
 - b. SIM
- 11. Update on Recidivism Council. (Waters)
- 12. Update on monthly jail data. (Hunter)

Future regular CJCC meeting dates:

Confirm: May 28th, 2025 Noon

13. Adjourn

Meeting ID: 833 2380 9494

Meeting link: https://wicourts.zoom.us/j/83323809494

A quorum of any Jefferson County Committee, Board, Commission or other body, including the Jefferson County Board of Supervisors, may be present at this meeting.

Individuals requiring special accommodations for attendance at the meeting should contact the County Administrator 24 hours prior to the meeting at 920-674-7101 so appropriate arrangements can be made.

MINUTES

Community Justice Collaborating Council January 22, 2025

1. Call to Order

The meeting was called to order by Judge William Gruber at 12:00 p.m.

2. Roll Call

Members present: William V. Gruber, Circuit Court Judge; Elizabeth McGeary, Health Department Director; Monica Hall, District Attorney; Barbara LeDuc, President/CEO-Opportunities, Inc; Michael Luckey, County Administrator; Travis Maze, Sheriff; Dwayne Morris; County Board Supervisor; Cassi Nelson, Public Defender's Office; Sarah Rogge, Department of Corrections; Brent Ruehlow, Human Services Director; Pamela Waters, Literacy Council Executive Director. Emily McFarland present at 12:27 p.m.

Excused: Alan Richter, Chief's & Sheriff's Association Representative

<u>Absent</u>: Cindy Hamre Incha, Clerk of Circuit Court; Danielle Thompson, Corporation Counsel; Jennifer Shohoney, School District of Jefferson; Tom Antholine, Child Support Agency Representative.

Others present: Judge Bennett Brantmeier; Denise Rawski, WCS; Mary Sweeney, WCS; Jordan Lippert, Corporation Counsel; RaDonna Clark, CJCC Treatment Coordinator; Tina Gleisner-Hotter, Clerk of Courts

3. Certification of compliance with Open Meetings Law

Wehmeier certified compliance with the Open Meetings Law.

4. Review and approve minutes from November 20, 2024 meeting.

Draft minutes were provided for review.

Motion by Morris/Ruehlow to approve the minutes from November 20, 2024 as presented. Motion passed 12-0.

5. Public Comment

None

6. Update on Jefferson County Alcohol Treatment Court (JCATC) & Jefferson County Drug Treatment Court (JCDTC) outcomes

a. MOU Status – Requesting motion to approve Clark said that draft MOUs were provided for review.

Motion by Lippert/Rogge to approve the MOU for Alcohol Treatment Court and Drug Treatment Court. Motion passed 12-0.

Treatment Court Team meeting held on 12/06/2024

b. Updates with strategic plans to increase participation Clark gave an update on the Treatment Court Team. No action taken.

7. SCRAM / Risk Assessment policy implementation status.

Lippert and Clark are working on a risk assessment tool. No action taken.

8. SCRAM and Remote Breath update Pretrial Bond Supervision

SCRAM and Remote Breath reports were provided for review. Sweeney reviewed the reports. No action taken.

9. Executive and Strategic Planning Subcommittee - December 10 and January 12

- a. Efforts to finalize ATC/DTC eligibility criteria Clark discussed this with Item 6.
- b. SIM Clark said they are establishing a planning group to coordinate a 2-day workshop on August 20 and 21.
- c. SCRAM monitoring

10. Update on Recidivism Council (Waters)

a. Consortium grant process for jail educational services

Waters said that the Council is focusing on jail instruction which began on January 2^{nd} . No action taken.

11. Update on monthly jail data

Jail data was provided for review. Sheriff Maze reviewed the information. No action taken.

12. Future regular CJCC Meeting dates:

Regular Meetings:

March 19, 2025 at noon

May 28, 2025 at noon

13. Adjourn

Motion by Ruehlow/Lippert to adjourn at 12:35 p.m. Motion passed.

JEFFERSON COUNTY ALCOHOL TREATMENT COURT PROGRAM WISCONSIN COMMUNITY SERVICES, INC.

February 2025 - 3rd and 4th OWI Offenses

ACTIVE PARTICIPANTS	Month	YTD	PTD
Staffing Review	Wienen		
Accepted	0	0	177
Denied	0	0	13
Wait List	0	0	0
Case Resolved	0	0	3
Participants YTD:	11		
Participants PTD:	171		
Current Caseload:	10		
New Participants:	1	YTD:	2
Program Phase Levels	Month		
Phase 1	2		
Phase 2	3		
Phase 3	0		
Phase 4	5		
Phase 5	0		
SCRAM			
	0	4	274
Completions	0	1	274
Violations	0	0	44
Alcohol Tamper	0	0	17
	0	0	26

DEMOGRAPHICS	Month	YTD	PTD
Ethnicity Caucasian African American Asian Hispanic Native American Other	9 0 0 1 0	10 0 0 1 0	162 2 0 7 0
Gender Male Female	7	7 4	125 46
Age 18 - 25 26 - 32 33 - 40 41 - 50 51+	0 3 2 1 4	0 3 2 1 5	6 28 47 53 37
Veterans	0	1	20

OTHER ATC PROGRAM			
COMPONENTS	Month	YTD	PTD
Program Discharges:			
Re-Offended	0	0	2
Voluntary	0	0	9
Team Decision	0	0	16
Other	0	0	4
Incentives:	48	129	7822
Sanctions:	17	19	1718
Positive Tests:			
PBTs	0	0	51
UAs	8	8	528
Dilutions	0	0	0
Refusals	1	1	47
Community Service:	1	1	104

ATC GRADUATE STATS	Month	YTD	PTD
Graduations	1	1	130
Jail Days Saved	163	163	37099
Self-Help Groups	140	140	18601
PBTs	168	168	18777
Positives	1	1	22
Drug Tests	52	52	3001
Positives	2	2	42
Face-to-Face Contacts	23	23	4268
Court Sessions	25	25	2667
Average Length of Stay	423	423	314
	days	days	days

GRADUATES & DISCHARGES	GRAD	GRAD	GRAD	DIS	DIS	DIS
DEMOGRAPICS	МО	YTD	PTD	МО	YTD	PTD
Ethnicity						
Caucasian	1	1	123	0	0	30
African American	0	0	2	0	0	0
Asian	0	0	0	0	0	0
Hispanic	0	0	5	0	0	1
Native American	0	0	0	0	0	0
Other	0	0	0	0	0	0
Gender						
Male	0	0	99	0	0	19
Female	1	1	31	0	0	12
Age						
18 - 25	0	0	4	0	0	2
26 - 32	0	0	19	0	0	6
33 – 40	0	0	35	0	0	9
41 - 50	0	0	45	0	0	9
51 ⊥	- 1	1	27	Λ	Λ	

JEFFERSON COUNTY DRUG TREATMENT COURT PROGRAM WISCONSIN COMMUNITY SERVICES, INC.

February 2025 (TAD)

ACTIVE PARTICIPANTS	Month	YTD	PTD
<u>Referrals</u>	0	4	280
ATRs	0	0	13
Eligible	0	2	113
DA Denied	0	0	33
CLT Declined	0	0	6
DOC Denied	0	0	7
Staffing Review			
Accepted	2	2	90
Denied	0	0	13
Wait List	0	0	0
Case Resolved	0	0	0
Participants YTD:	10		
Participants PTD:	80		
Current Caseload:	9		
New Participants:	1	YTD:	4
Program Phase Levels	Month		
Phase 1	5		
Phase 2	1		
Phase 3	1		
Phase 4	0		
Phase 5	2		
SCRAM/GPS			
Completions	0	0	30
Violations	0	0	23
Alcohol	0	0	17
Tamper	0	0	9

DEMOGRAPHICS	Month	YTD	PTD
Ethnicity			
Caucasian	9	10	76
African American	0	0	1
Asian	0	0	0
Hispanic	0	0	1
Native American	0	0	1
Other	0	0	1
Gender			
Male	5	5	46
Female	4	5	34
Age			
18 – 25	3	3	15
26 – 32	2	2	28
33 – 40	4	5	31
41 - 50	0	0	4
51+	0	0	2
Veterans	0	0	1

OTHER ATC PROGRAM			
COMPONENTS	Month	YTD	PTD
Program Discharges:			
Re-Offended	0	0	3
Voluntary	0	0	8
Team Decision	0	0	18
Other	0	0	3
Incentives:	34	87	4079
Sanctions:	14	31	1539
Positive Tests:			
PBTs	0	0	8
UAs	4	9	536
Dilutions	0	0	4
Refusals	0	0	72
Community Service:	0	2	94

DTC GRADUATE STATS	Month	YTD	PTD
Graduations	1	1	39
Self-Help Groups	229	229	5179
PBTs	254	254	5572
Positives	0	0	4
Drug Tests	156	156	5824
Positives	10	10	166
Face-to-Face Contacts	42	42	1189
Court Sessions	45	45	1032
Average Length of Stay	805	805	488
-	days	days	days

GRADUATES & DISCHARGES DEMOGRAPICS	GRAD MO	GRAD YTD	GRAD PTD	DIS MO	DIS YTD	DIS PTD
Ethnicity						
Caucasian	1	1	37	0	0	30
African American	0	0	1	0	0	0
Asian	0	0	0	0	0	0
Hispanic	0	0	1	0	0	1
Native American	0	0	0	0	0	0
Other	0	0	0	0	0	1
Gender						
Male	0	0	20	0	0	21
Female	1	1	19	0	0	11
Age						
18 - 25	0	0	4	0	0	8
26 – 32	0	0	16	0	0	12
33 – 40	1	1	16	0	0	9
41 – 50	0	0	1	0	0	3
51+	0	0	2	0	0	0

JEFFERSON COUNTY DRUG TREATMENT COURT PROGRAM WISCONSIN COMMUNITY SERVICES, INC.

February 2025 (TAD)

ACTIVE PARTICIPANTS	Month	YTD	PTD
<u>Referrals</u>	0	4	280
ATRs	0	0	13
Eligible	0	2	113
DA Denied	0	0	33
CLT Declined	0	0	6
DOC Denied	0	0	7
Staffing Review			
Accepted	2	2	90
Denied	0	0	13
Wait List	0	0	0
Case Resolved	0	0	0
Participants YTD:	10		
Participants PTD:	80		
Current Caseload:	9		
New Participants:	1	YTD:	4
Program Phase Levels	Month		
Phase 1	5		
Phase 2	1		
Phase 3	1		
Phase 4	0		
Phase 5	2		
SCRAM/GPS			
Completions	0	0	30
Violations	0	0	23
Alcohol	0	0	17
Tamper	0	0	9

DEMOGRAPHICS	Month	YTD	PTD
Ethnicity			
Caucasian	9	10	76
African American	0	0	1
Asian	0	0	0
Hispanic	0	0	1
Native American	0	0	1
Other	0	0	1
Gender			
Male	5	5	46
Female	4	5	34
Age			
18 – 25	3	3	15
26 – 32	2	2	28
33 – 40	4	5	31
41 - 50	0	0	4
51+	0	0	2
Veterans	0	0	1

OTHER ATC PROGRAM			
COMPONENTS	Month	PTD	
Program Discharges:			
Re-Offended	0	0	3
Voluntary	0	0	8
Team Decision	0	0	18
Other	0	0	3
Incentives:	34	87	4079
Sanctions:	14	31	1539
Positive Tests:			
PBTs	0	0	8
UAs	4	9	536
Dilutions	0	0	4
Refusals	0	0	72
Community Service:	0	2	94

DTC GRADUATE STATS	Month	YTD	PTD
Graduations	1	1	39
Self-Help Groups	229	229	5179
PBTs	254	254	5572
Positives	0	0	4
Drug Tests	156	156	5824
Positives	10	10	166
Face-to-Face Contacts	42	42	1189
Court Sessions	45	45	1032
Average Length of Stay	805	805	488
-	days	days	days

GRADUATES & DISCHARGES DEMOGRAPICS	GRAD MO	GRAD YTD	GRAD PTD	DIS MO	DIS YTD	DIS PTD
Ethnicity						
Caucasian	1	1	37	0	0	30
African American	0	0	1	0	0	0
Asian	0	0	0	0	0	0
Hispanic	0	0	1	0	0	1
Native American	0	0	0	0	0	0
Other	0	0	0	0	0	1
Gender						
Male	0	0	20	0	0	21
Female	1	1	19	0	0	11
Age						
18 - 25	0	0	4	0	0	8
26 – 32	0	0	16	0	0	12
33 – 40	1	1	16	0	0	9
41 – 50	0	0	1	0	0	3
51+	0	0	2	0	0	0





	Total Individuals Monitored	# of Compliant Individuals	% of Compliant Individuals	# of Individuals with Confirmed Alerts	% of Non- Compliant Individuals	# of Confirmed Alerts
Agency						
Jefferson Pretrial (SCRAM)	55	47	85%	8	15%	11
Jefferson Pretrial (Remote Breath)	5	3	60%	2	40%	14
Jefferson Pretrial (GPS)	2	2	100%	0	0%	0
Totals:	62	52	84%	10	16%	25
Alerts						
Confirmed Alcohol Consumptions						2
Confirmed Tampers						9
Missed Tests (Remote Breath)						13
Positive Tests (Remote Breath)						1
Totals:						25

Participants Year to Date 2025	<u>Pretrial</u>
Recklessly Endangering Safety	0
OWI 7th, 8th, 9th	9
OWI 5th or 6th	11
OWI 4th	12
OWI 3rd	15
OWI 2nd	5
Child Abuse - Intent Cause Harm	0
Disorderly Conduct	4
Strangulation/Suffocation/DV	0
Bail-Jumping	6
<u>Totals</u>	62





0

	Total Individuals Monitored	# of Compliant Individuals	% of Compliant Individuals	# of Individuals with Confirmed Alerts	% of Non- Compliant Individuals	# of Confirmed Alerts
Agency						
Jefferson ATC (SCRAM)	3	3	100%	0	0%	0
Jefferson ATC (Remote Breath)	1	1	100%	0	0%	0
Jefferson ATC (GPS)	1*	1*	100%	0	0%	0
Jefferson DTC (SCRAM)	0	0	0%	0	0%	0
Jefferson DTC (Remote Breath)	0	0	0%	0	0%	0
Totals:	4	4	100%	0	0%	0
Alerts						
Confirmed Alcohol Consumptions						0
Confirmed Tampers						0
Missed Tests (Remote Breath)						0

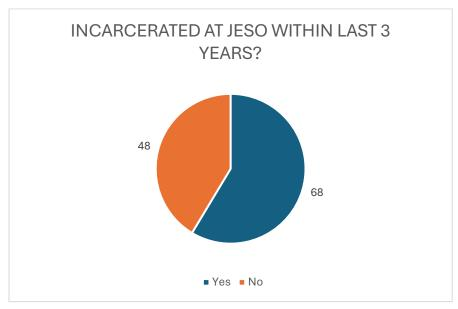
Participants Year to Date 2025	<u>ATC</u>	<u>DTC</u>
OWI 4th	3	
OWI 3rd	1	
Possession of Narcotic		
<u>Totals</u>	4	

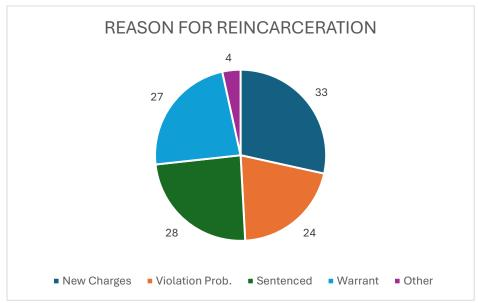
*Some individuals may use multiple technologies

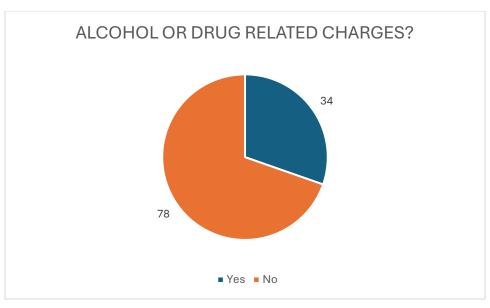
Positive Tests (Remote Breath)

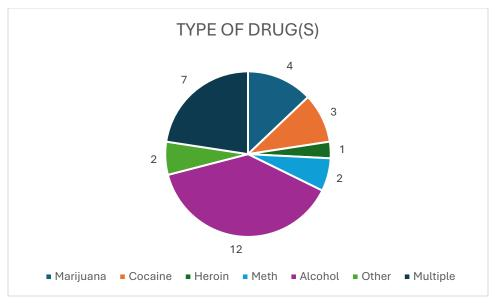
Totals:

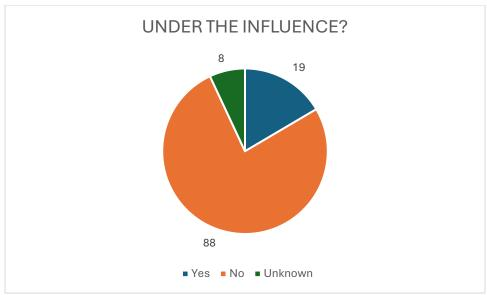
JANUARY 2025 REINCARCERATION GRAPHS

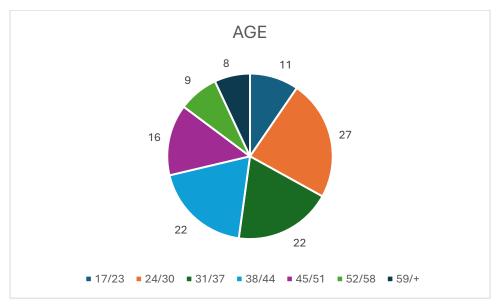


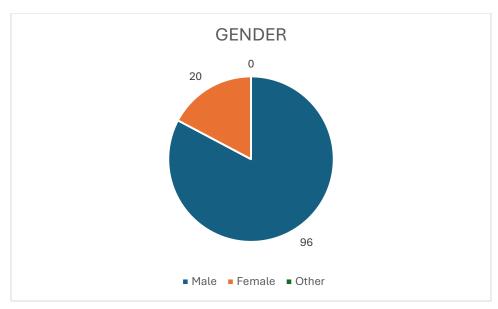


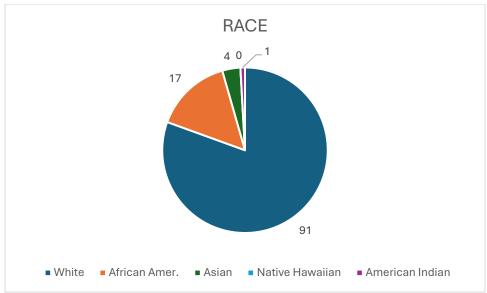


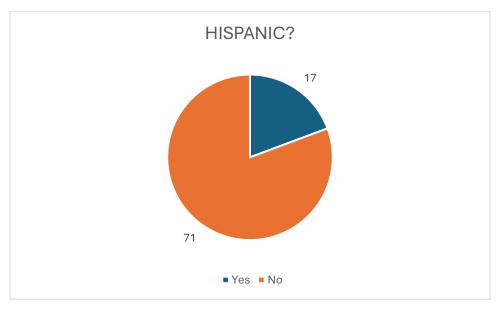


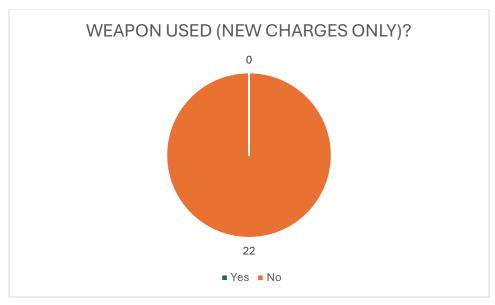


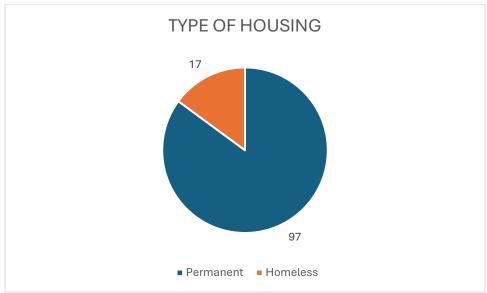


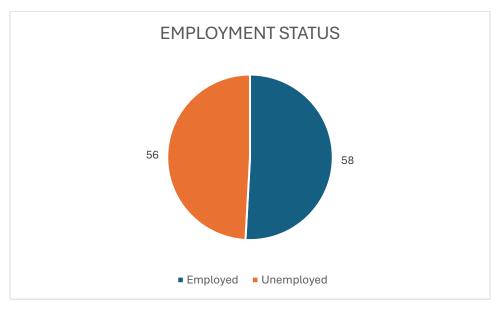


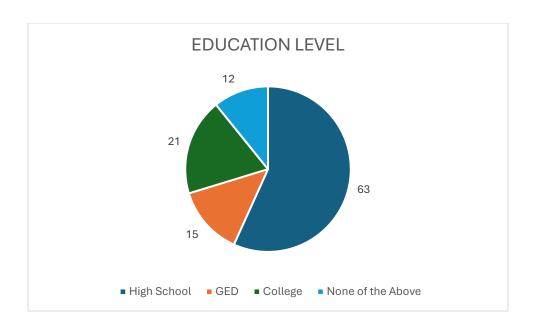




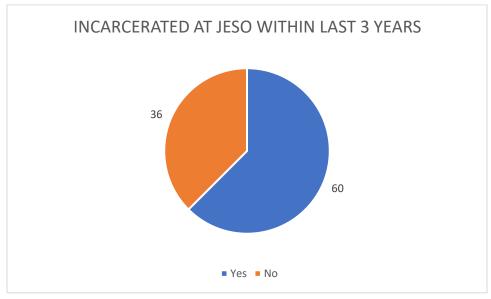


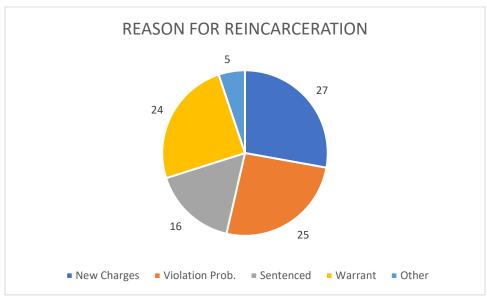




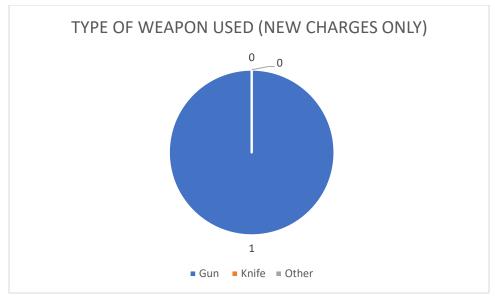


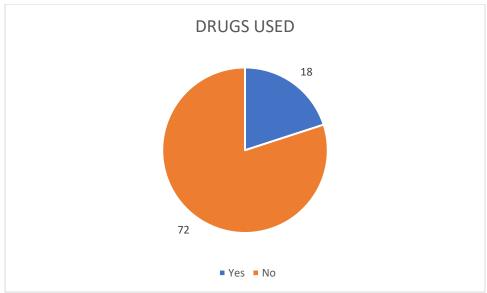
FEBRUARY 2025 REINCARCERATION GRAPHS

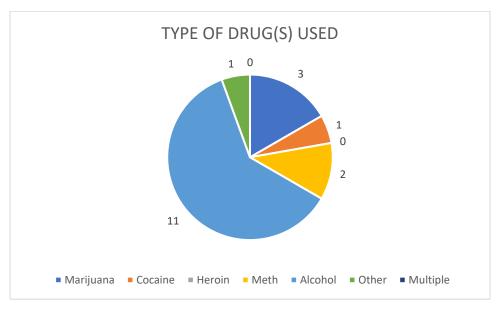


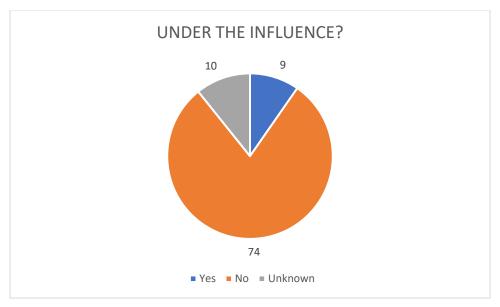


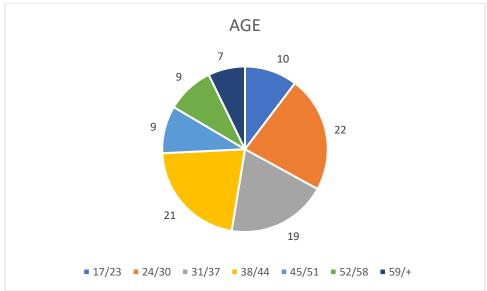


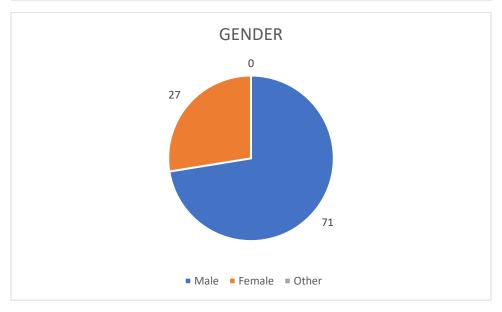


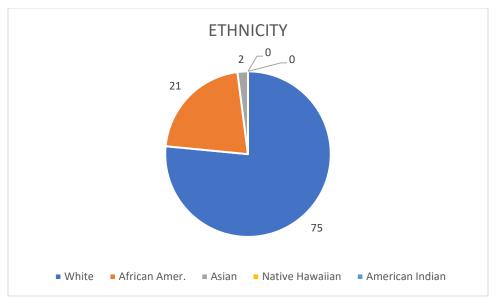


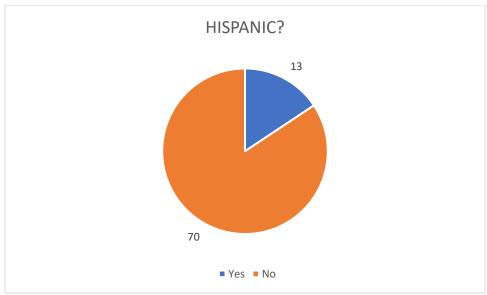


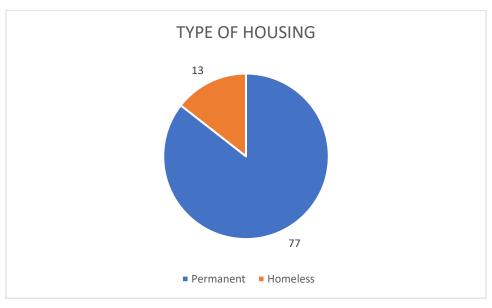


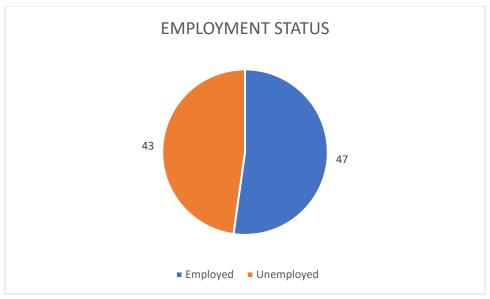


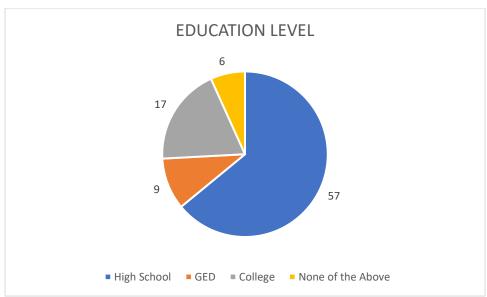












REINCARCERATION GRAPHS – NOVEMBER 2024

